## S Center for Embedded Networked Sensing

# **Adaptive Sampling for** Marine Microorganism Monitoring Bin Zhang, Amit Dhariwal, Eric Shieh, Beth Stauffer, Carl Oberg,

Dave Caron, Ari Requicha and Gaurav Sukhatme USC/UCLA http://www.cens.ucla.edu

## **Introduction:** Aquatic Microorganisms Detection and Location

- Microorganisms can be exceedingly small (2~3µm) and they have patchy distribution in the water on various scales.
- It is not efficient to sample everywhere to detect microorganisms.
- The conditions under which aquatic microorganisms develop are not understood.
- Methods for detecting microorganisms are too slow and complex for timely intervention.

## **Problem Description:** Understanding Ecology of Aquatic Microorganisms

#### Goals

- · Correlation of of temperature, salinity and other environmental parameters with the growth of microorganisms.
- · Location of microorganism concentrations according to sensor readings and environmental parameters.
- · Navigation of the sampling system to take water samples.

#### **Requirements**

- · Continuous (sensing) presence in the environment.
- · Real-time data acquisition and analysis.
- · Chemical, physical, biological measurements.
- · Spatial and temporal scales relevant to the organisms.

## **Proposed Solution:** Real-time Monitoring and Sampling System

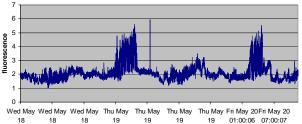
## Field instrumentation and network design and construction

- Design and prototype development of a robot boat for surface operations in the field
  - Equipped with a GPS and a compass for navigation
  - Equipped with a thermistor and a fluorometer for environment paramters
  - Equipped with a sampler to take water samples when necessary
- Design and prototype development of a wireless sensor network for small-scale sensing in aquatic ecosystems
  - Equipped with a thermistor array for temperature profile v.s. depth
  - Equipped with a fluorometer for Chlorophyll at certain depth
  - 10 static nodes are constructed and 5 have been deployed in Lake Fulmor in James Reserve
  - Within-network data synthesis and decision making for directing a mobile sampler (boat)
  - Transmission of data to shore-based station

## Field experiment results

- · Fluorometric characterization of algal abundance in Lake
  - Fluorescence of chlorophyll provides useful proxy for algal abundance
  - Fluorescence changes temporally and spatially
- · Thermal stratification of Lake Fulmor
  - Temperature changes both on the surface and alone the depth
  - Changes in temperature with depth and over time affect the distribution of aquatic microorganisms

The changes of fluorometer readings of node 106 over time

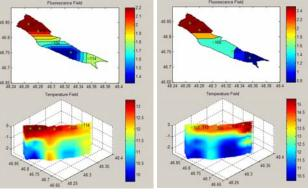


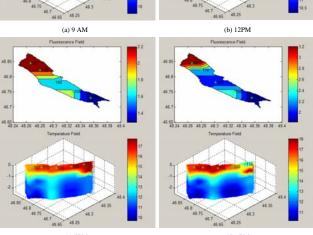
18 18 18 19 19 19 19 01:00:06 07:00:07 07:00:07 13:00:07 19:00:07 07:00:07 13:00:08 19:00:07 07:00:07 PDT 2005 PDT 2005 PDT 2005 PDT 2005 PDT 2005 PDT 2005 PDT 2005



(a) The robotic boat and the static nodes

(b) All 5 static nodes in Fulmor Lake





Chlorophyll field (surface) and Temperature field at different time in the Lake Fulmor in