# **Probabilistic Robotics**

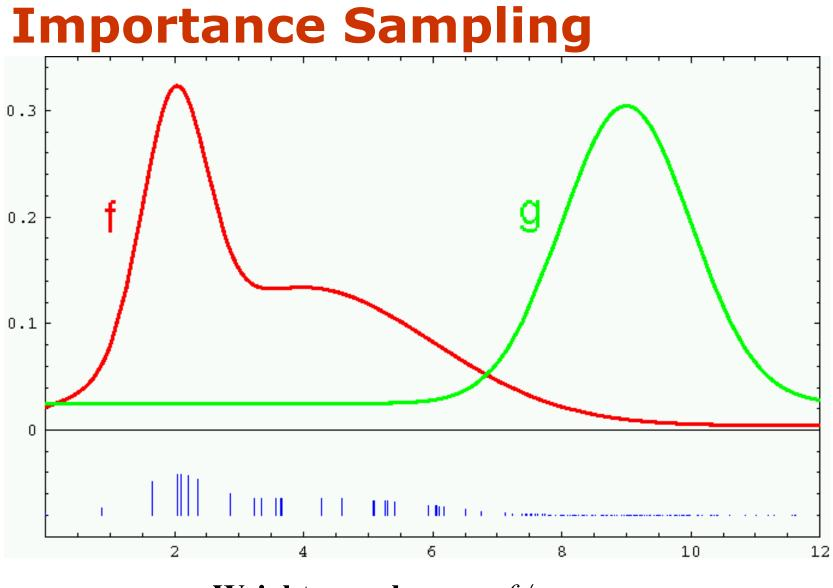
### **Bayes Filter Implementations**

Particle filters

(Modified version of notes from Thrun/Burgard/Fox book)

### **Particle Filters**

- Represent belief by random samples
- Estimation of non-Gaussian, nonlinear processes
- Monte Carlo filter, Survival of the fittest, Condensation, Bootstrap filter, Particle filter
- Filtering: [Rubin, 88], [Gordon et al., 93], [Kitagawa 96]
- Computer vision: [Isard and Blake 96, 98]
- Dynamic Bayesian Networks: [Kanazawa et al., 95]d




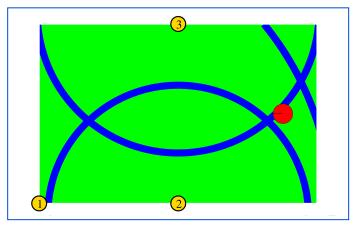
Weight samples: w = f/g


### **Importance Sampling with Resampling: Landmark Detection Example**



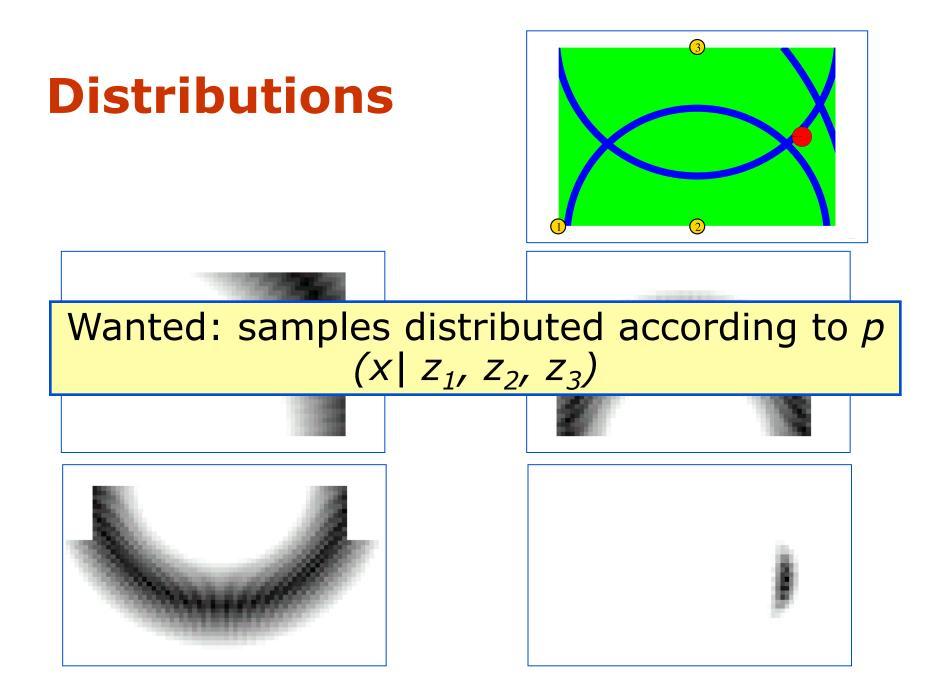
# **Distributions**












# This is Easy!

# We can draw samples from $p(x|z_l)$ by adding noise to the detection parameters.






# **Importance Sampling with Resampling**

Target distribution f :  $p(x | z_1, z_2, ..., z_n) = \frac{\prod_k p(z_k | x) p(x)}{p(z_1, z_2, ..., z_n)}$ 


Sampling distribution g : 
$$p(x | z_l) = \frac{p(z_l | x)p(x)}{p(z_l)}$$

Importance weights w: 
$$\frac{f}{g} = \frac{p(x \mid z_1, z_2, ..., z_n)}{p(x \mid z_l)} = \frac{p(z_l) \prod_{k \neq l} p(z_k \mid x)}{p(z_1, z_2, ..., z_n)}$$

# **Importance Sampling with Resampling**

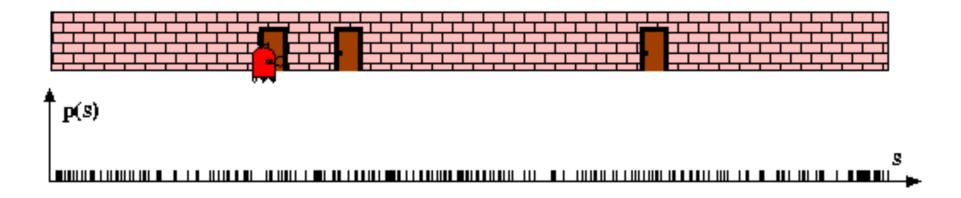


#### Weighted samples

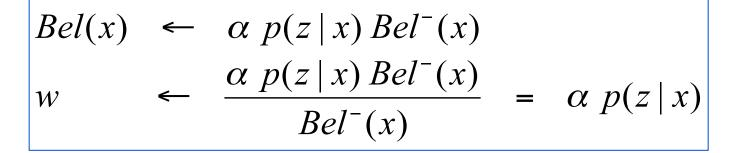



#### After resampling

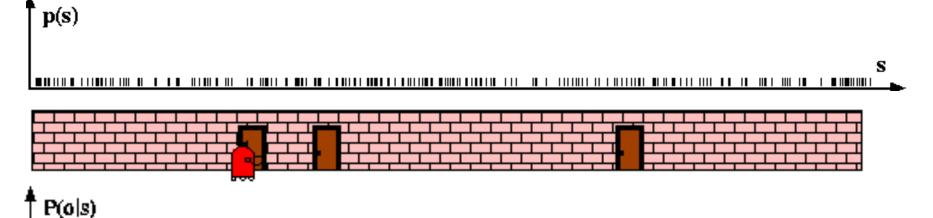
### **Particle Filters**




#### **Sensor Information: Importance Sampling**



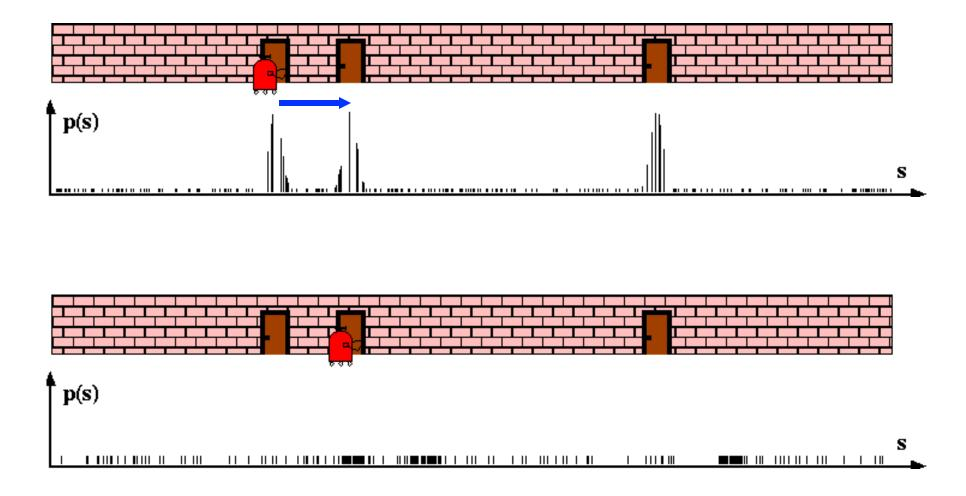




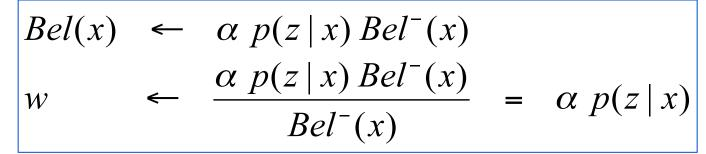


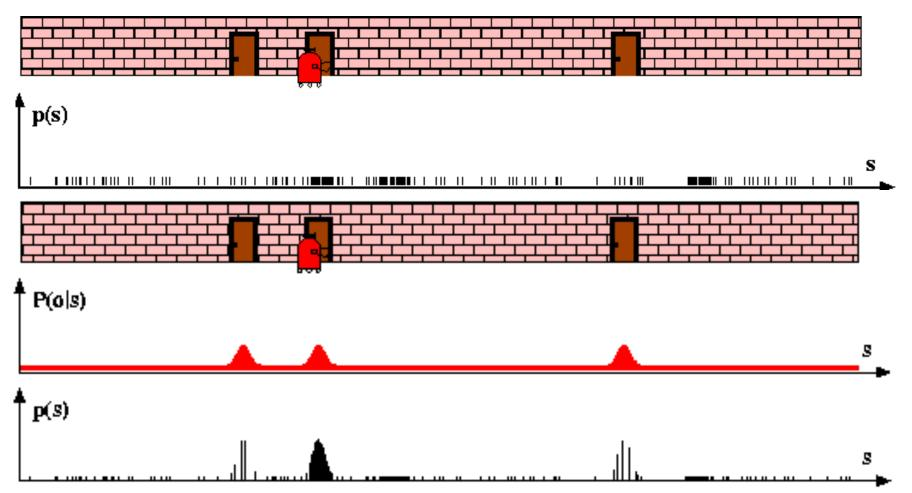
### **Robot Motion**

$$Bel^{-}(x) \leftarrow \int p(x | u, x') Bel(x') dx'$$

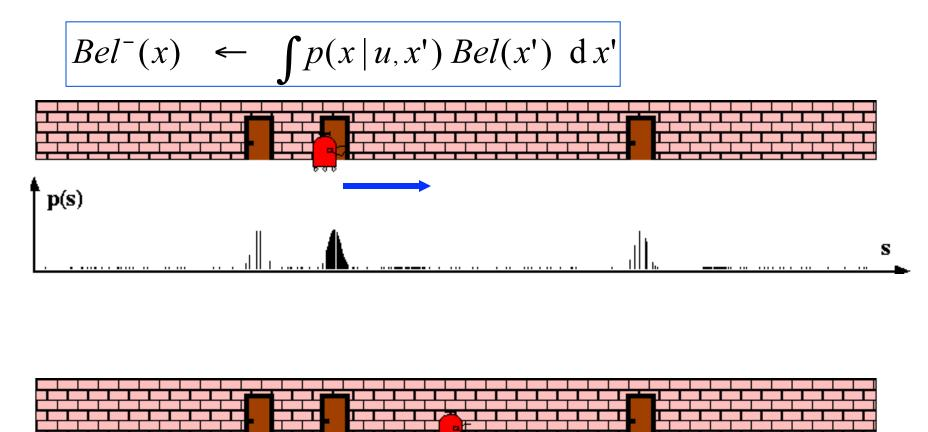


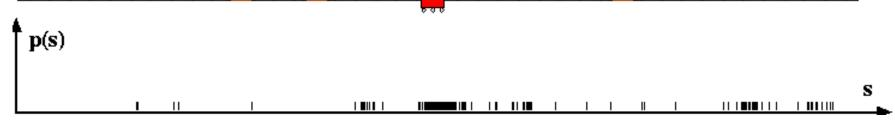
#### **Sensor Information: Importance Sampling**





### **Robot Motion**





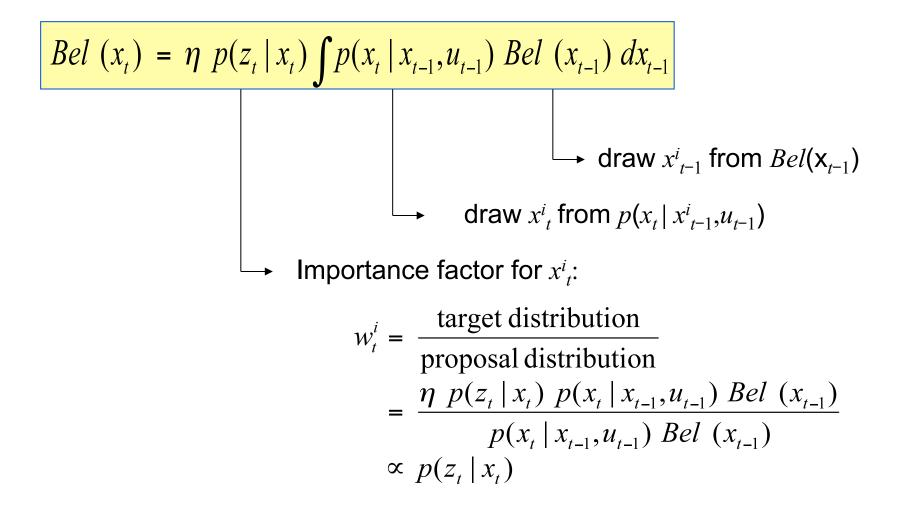
### **Particle Filter Algorithm**

1. Algorithm **particle\_filter**( $S_{t-1}$ ,  $u_{t-1} z_t$ ):

$$2. \quad S_t = \emptyset, \quad \eta = 0$$

- *3.* For i = 1...n *Generate new samples*
- 4. Sample index j(i) from the discrete distribution given by  $w_{t-1}$ 5. Sample from  $p(x_t | x_{t-1}, u_s) = u_{t-1}$ 6.  $w_t^i = p(z_t | x_t^i)$  Compute importance weight 7.  $\eta = \eta + w_t^i$  Update normalization factor 8.  $S_t = S_t \cup \{ < x_t^i, w_t^i > \}$  Insert 9. For i = 1...n10.  $w_t^i = w_t^i / \eta$  Normalize weights

# **Particle Filter Algorithm**

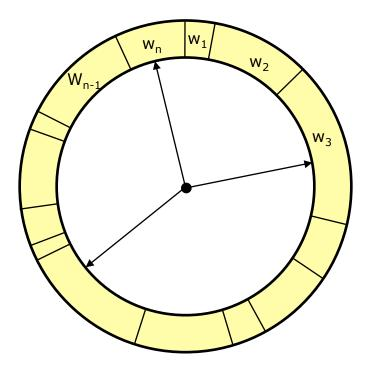


## Resampling

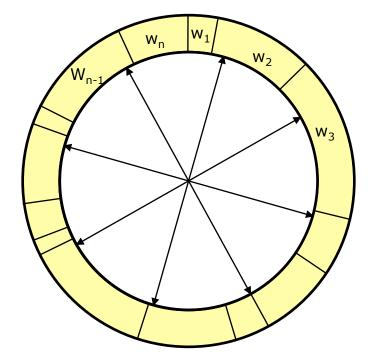
- **Given**: Set *S* of weighted samples.
- Wanted : Random sample, where the probability of drawing *x<sub>i</sub>* is given by *w<sub>i</sub>*.

• Typically done *n* times with replacement to generate new sample set *S'*.

# Resampling



- Roulette wheel
- Binary search, n log n



- Stochastic universal sampling
- Systematic resampling
- Linear time complexity
- Easy to implement, low variance

### **Resampling Algorithm**

1. Algorithm **systematic\_resampling**(*S*,*n*):

>

2.  $S' = \emptyset, c_1 = w^1$ 3. For i = 2...n Generate cdf 4.  $c_i = c_{i-1} + w^i$ 5.  $u_1 \sim U ] 0, n^{-1} ], i = 1$  Initialize threshold

6. For 
$$j = 1...n$$
  
7. While  $(u_i > c_i)$ 

8. 
$$i = i + 1$$
  
9.  $S' = S' \cup \{ x^i, n^{-1} \}$ 

10. 
$$u_{j+1} = u_j + n^2$$

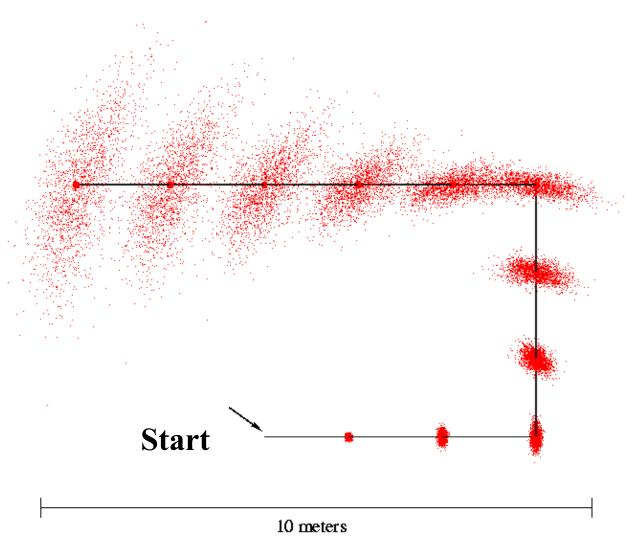
Draw samples ... Skip until next threshold reached

Insert Increment threshold

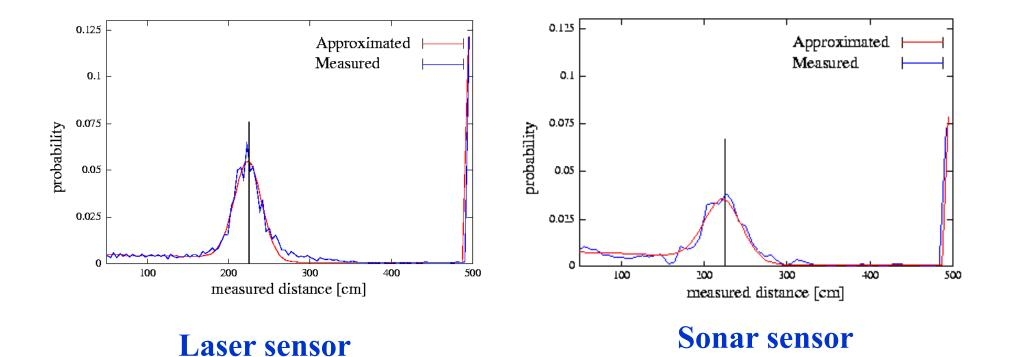
**11. Return** *S* '


Also called stochastic universal sampling


### **Motion Model Reminder**





### **Proximity Sensor Model Reminder**













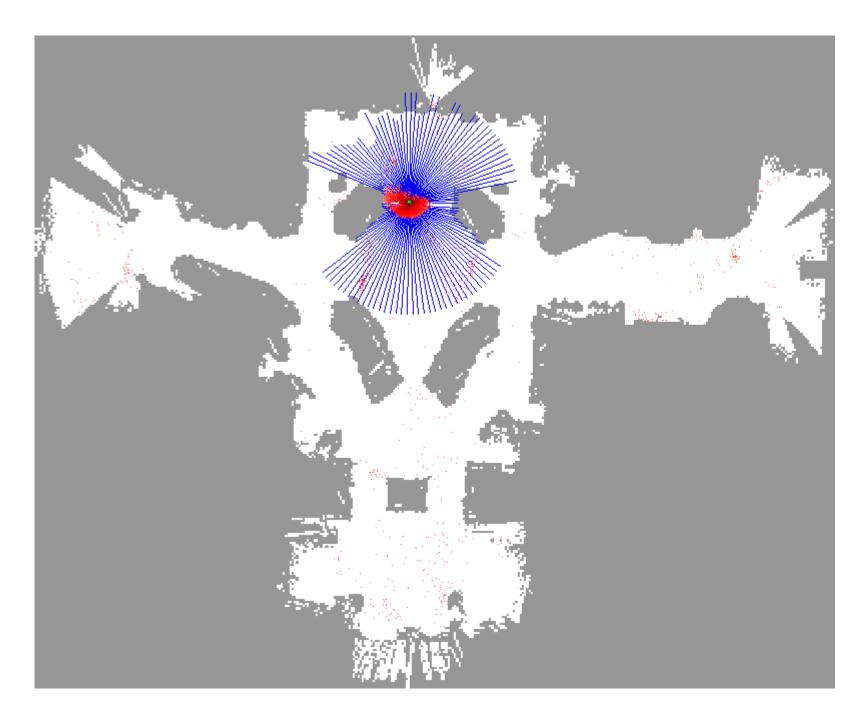











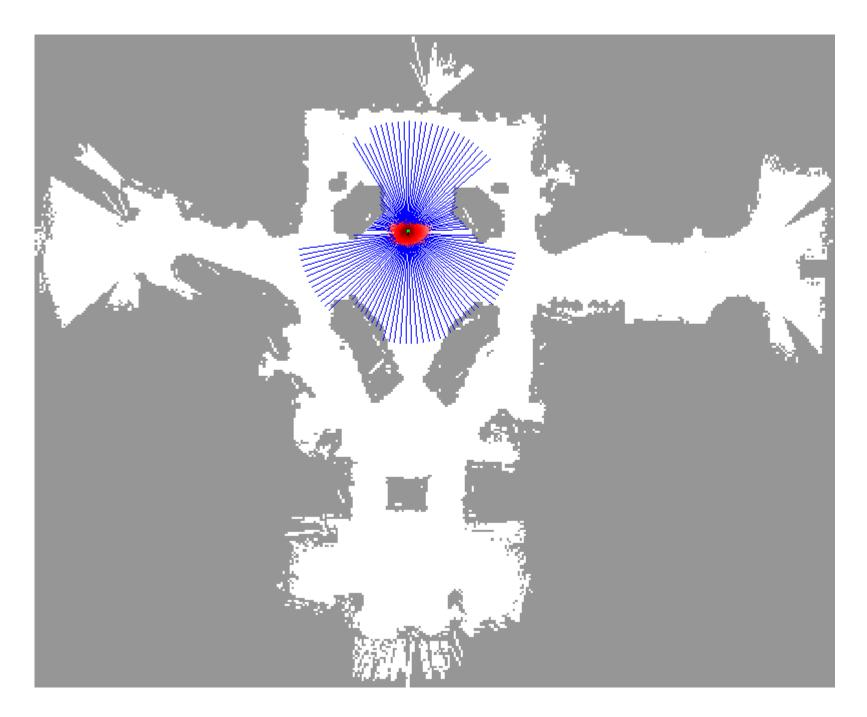


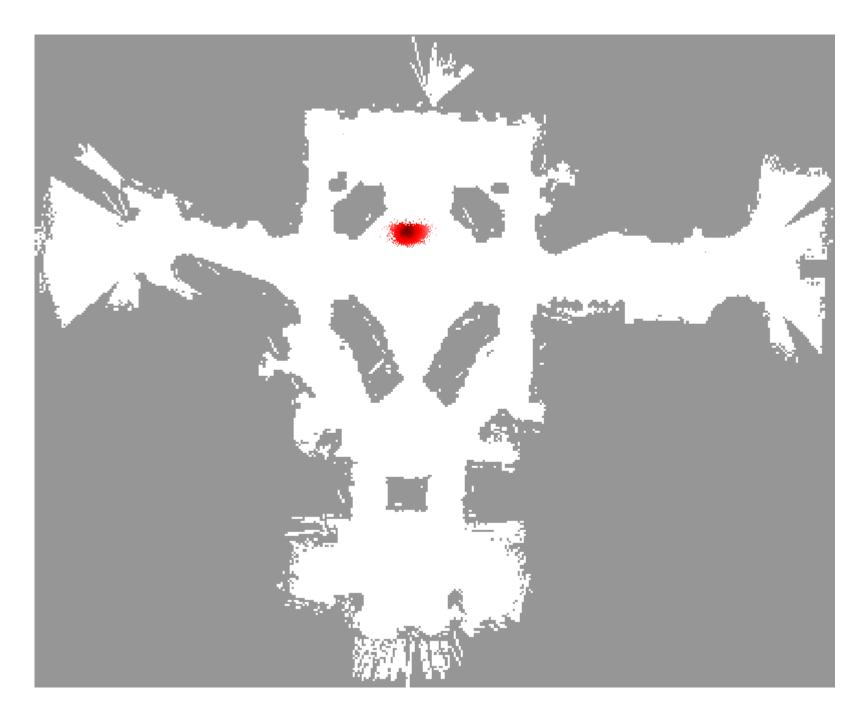


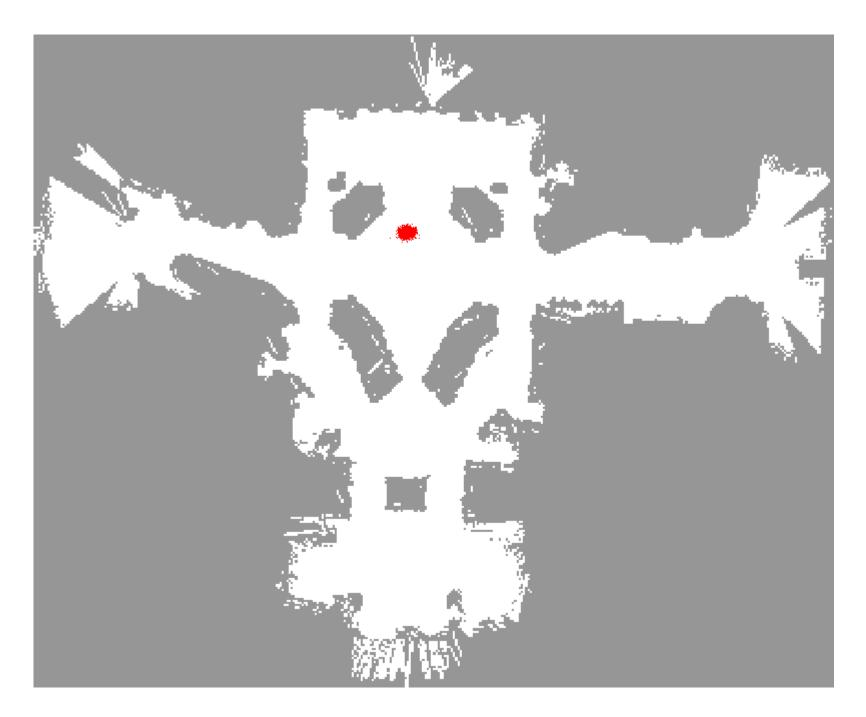





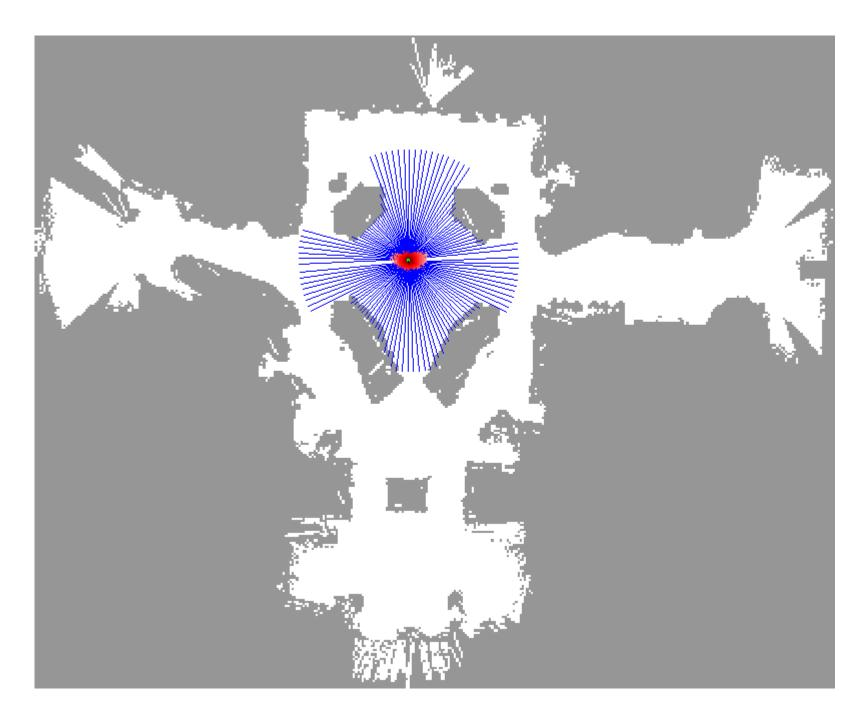







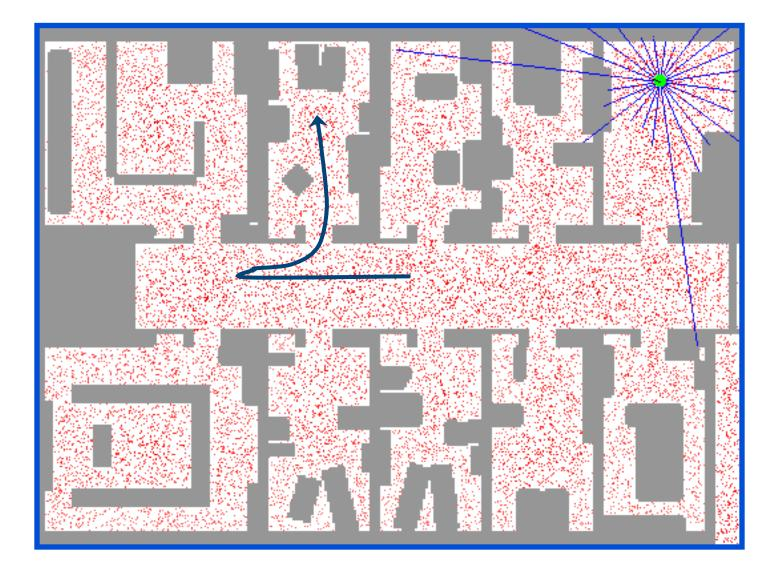




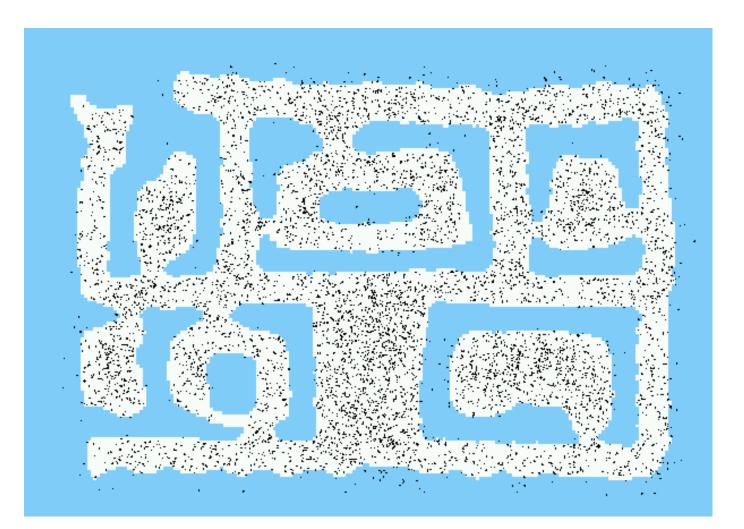





### **Sample-based Localization (sonar)**




## **Initial Distribution**



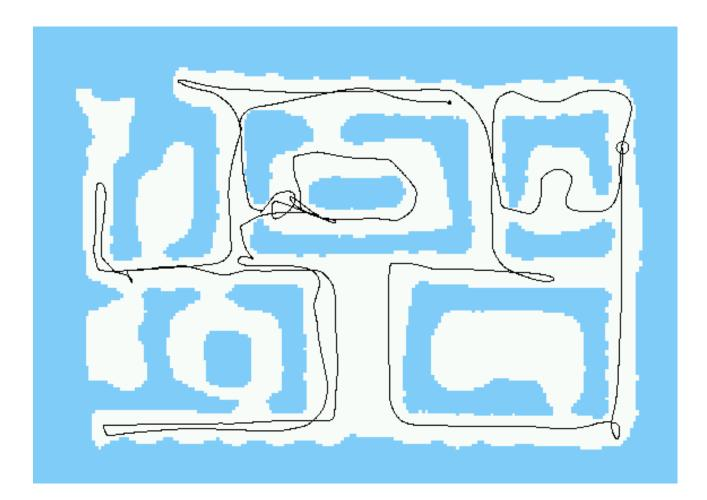
## After Incorporating Ten Ultrasound Scans




## After Incorporating 65 Ultrasound Scans



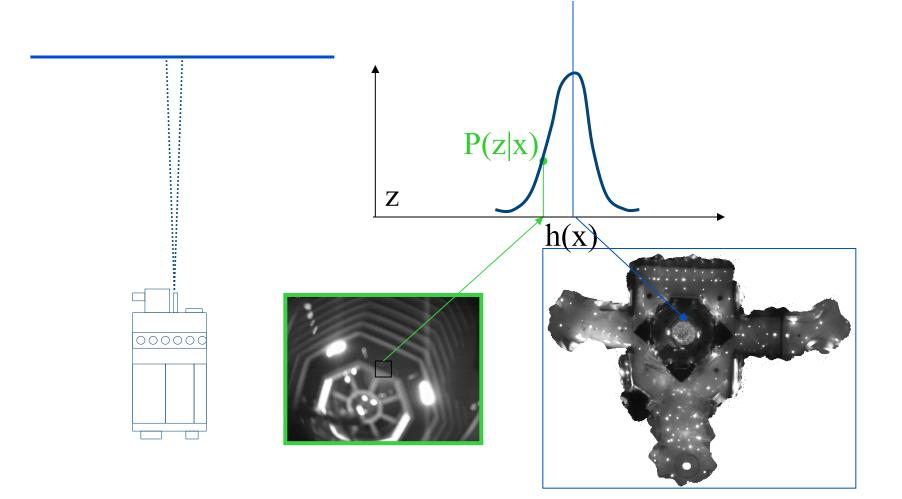
### **Estimated Path**



# **Using Ceiling Maps for Localization**




### **Vision-based Localization**




# **Under a Light**

#### Measurement z:

#### P(z|x):






# Next to a Light

#### Measurement z:





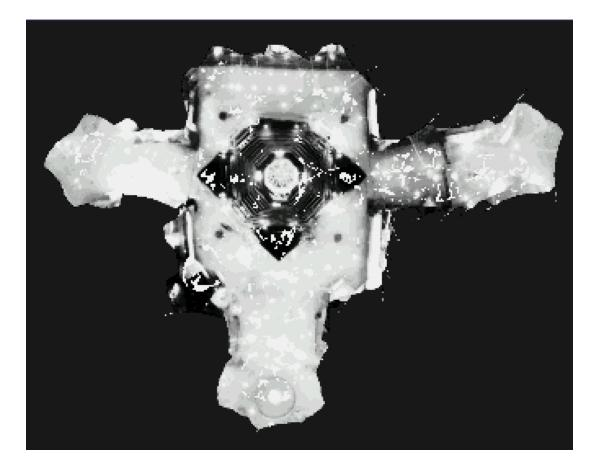


### **Elsewhere**

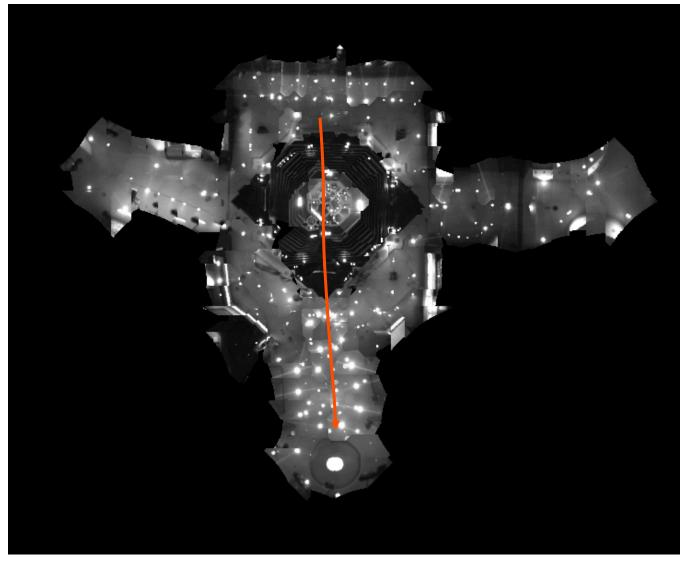
#### Measurement z:







### **Global Localization Using Vision**



## **Summary**

- Particle filters are an implementation of recursive Bayesian filtering
- They represent the posterior by a set of weighted samples.
- In the context of localization, the particles are propagated according to the motion model.
- They are then weighted according to the likelihood of the observations.
- In a re-sampling step, new particles are drawn with a probability proportional to the likelihood of the observation.